Data Source: 2022 CDC EHDI Hearing Screening & Follow-up Survey (HSFS) (www.cdc.gov/ncbddd/hearingloss/ehdi-data.html)

State/Territory [*] (n=43)	Total Passed (most recent/final screen)	Passed initial/No outpatient [†]	No initial/ Passed outpatient [§]	Passed initial/Passed outpatient ¹	Referred initial/Passed outpatient ^{**}	Total Not Passed (most recent/final screen)	Referred initial/No outpatient ^{*†}	No initial/ Referred outpatient ^{§§}	Passed initial/Referred outpatient ^{¶¶}	Referred initial/Referred outpatient***	Referred initial/straight to diagnostic evaluation***
Alaska	8,396	8,115	146	1	134	215	53	10	0	32	120
American Samoa	658	563	52	3	40	28	12	4	2	10	0
Arizona	76,729	73,336	707	101	2,585	1,196	661	23	4	258	250
Arkansas	33,574	31,108	522	256	1,688	504	311	26	11	156	0
California	408,858	397,462	52	0	11,344	2,878	207	0	0	2,434	237
Colorado	60,672	53,090	4,846	241	2,495	956	209	163	16	511	57
Commonwealth of the Northern Mariana Islands	466	336	3	0	127	6	3	0	0	3	0
Delaware	10,821	10,212	112	1	496	292	34	9	0	35	214
District of Columbia	11,242	10,915	48	1	278	211	77	0	0	17	117
Georgia	119,689	114,450	1,174	502	3,563	2,862	2,010	77	20	409	346
Guam	2,084	1,897	2	13	172	74	45	0	5	24	0
Hawaii	14,921	13,653	600	64	604	248	36	12	0	86	114
Idaho	20,053	19,387	391	44	231	866	32	37	5	39	753
Illinois	121,561	117,966	354	277	2,964	1,738	450	11	5	359	913
lowa	35,552	33,807	213	0	1,532	440	116	4	0	147	173
Kentucky	46,986	45,315	277	181	1,213	1,480	1,347	19	6	108	0
Louisiana	54,852	53,933	0	0	919	977	856	0	0	70	51
Maryland	63,449	61,994	401	0	1,054	958	316	8	0	104	530
Minnesota	61,142	57,346	280	0	3,516	1,145	367	9	0	401	368
Mississippi	29,330	22,332	1,308	68	5,622	1,281	1,065	76	27	113	0
Missouri	66,112	64,451	51	0	1,610	1,266	1,034	8	29	195	0
Montana	10,302	9,817	108	31	346	208	142	0	1	25	40
Nebraska	24,240	22,681	0	13	1,546	467	313	74	6	74	0
Nevada	31,222	29,731	390	204	897	502	379	20	0	103	0
New Jersey	97,789	95,430	2,359	0	0	777	604	15	0	158	0
New Mexico	17,827	17,138	237	0	452	475	364	21	0	90	0
New York	198,297	193,713	984	478	3,122	3,199	2,719	38	397	45	0
North Carolina	121,400	117,674	0	0	3,726	1,171	445	0	0	499	227
North Dakota	10,630	9,291	53	0	1,286	307	153	4	0	81	69
Ohio	119,788	119,465	245	16	62	5,321	5,315	1	0	5	0
Oklahoma	44,890	43,207	1	0	1,682	676	618	1	3	54	0
Palau	155	131	0	0	24	0	0	0	0	0	0

Pennsylvania	126,107	119,516	2,619	149	3,823	1,493	1,138	30	12	313	0
Puerto Rico	17,585	17,400	159	3	23	583	576	3	0	3	1
Rhode Island	10,287	9,056	507	11	713	272	90	25	1	117	39
South Carolina	51,431	49,498	139	277	1,517	943	686	12	23	121	101
Texas	371,262	362,374	849	24	8,015	5,994	2,983	35	0	1,042	1,934
Utah	46,017	43,972	51	38	1,956	452	77	0	11	211	153
Vermont	4,986	4,599	143	0	244	29	8	1	0	17	3
Virginia	92,230	89,544	586	376	1,724	1,428	412	30	32	260	694
Washington	79,934	74,643	2,236	0	3,055	1,018	397	19	0	308	294
Wisconsin	57,600	56,073	11	0	1,516	822	635	25	4	119	39
Wyoming	5,229	5,085	0	1	143	30	5	0	0	21	4
Total	2,786,355	2,681,706	23,216	3,374	78,059	45,788	27,300	850	620	9,177	7,841

^{*}Data were reported by jurisdictions, only if applicable. Jurisdictions that conduct and report two-stage screening results (inpatient & outpatient screen) completed these fields.

An example of an outpatient screening is a hearing screening that is performed after an infant is discharged from a birthing facility (e.g., the infant is no longer a patient in the facility where they were born).

[†]Passed initial/No outpatient refers to infants who passed the initial screening and, did not receive an outpatient screening, missed an outpatient screening or refused an outpatient screening.

No initial/Passed outpatient refers to infants who did not receive an initial screening, missed an initial screening, or refused an initial screening, and passed the outpatient screening.

[¶]Passed initial/Passed outpatient refers to infants who passed the initial screening and passed the outpatient screening.

^{**}Referred initial/Passed outpatient refers to infants who did not pass the initial screening and passed the outpatient screening.

^{††}Referred initial/No outpatient refers to infants who did not pass the initial screening and did not receive an outpatient screening, missed an outpatient screening, or refused an outpatient screening.

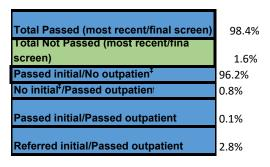
^{§§}No initial/Referred outpatient refers to infants who did not receive an initial screening, missed an initial screening, or refused an initial screening, and did not pass the outpatient screening.

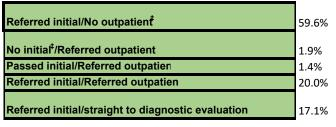
Passed initial/Referred outpatient refers to infants who passed the initial screening and did not pass the outpatient screening.

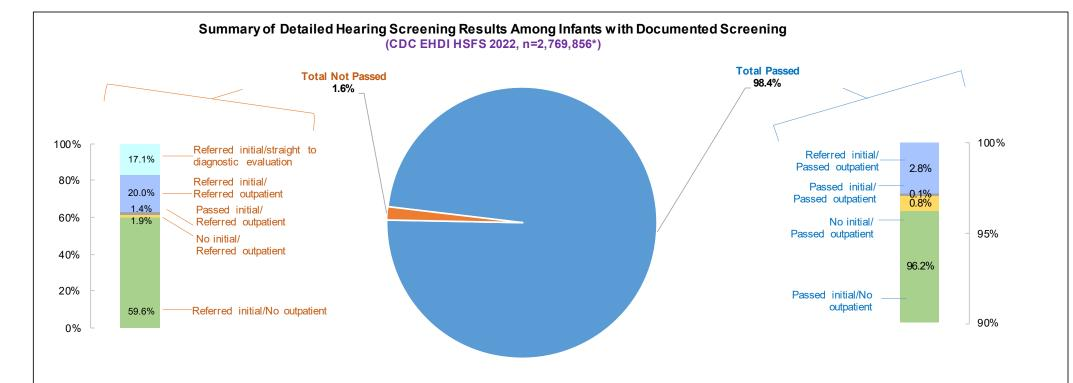
^{***}Referred initial/Referred outpatient refers to infants who did not pass the initial screening and did not pass the outpatient screening.

^{****}Referred initial/straight to diagnostic evaluation refers to infants who did not pass the initial screening and were referred directly for diagnostic evaluation.

Total Documented as Screene	2,832,143		
Passed initial/No outpatien t	2,681,706	96.2%	94.7%
No initial [‡] /Passed outpatient	23,216	0.8%	0.8%
Passed initial/Passed outpatier	3,374	0.1%	0.1%
Referred initial/Passed outpatien	78,059	2.8%	2.8%
Total Passed (most recent/final screen)	2,786,355	98.4%	
Referred initial/No outpatien †	27,300	59.6%	1.0%
No initial [‡] /Referred outpatient	850	1.9%	0.0%
Passed initial/Referred outpatien	620	1.4%	0.0%
Referred initial/Referred outpatien	9,177	20.0%	0.3%
Referred initial/straight to diagnostic evaluation	7,841	17.1%	0.3%
Total Not Passed (most recent/final screen)	45,788	1.6%	







*Data were reported by 42 jurisdictions, only if applicable. Jurisdictions that conducted and report two-stage screening results (inpatient & outpatient screen) completed these fields.

Definitions of data fields (Source: CDC EHDI 2022 HSFS Explanations Document):

- Passed initial / No outpatient: Infants who passed the initial screening and, did not receive an outpatient screening, missed an outpatient screening or refused an outpatient screening.
- No initial /Passed outpatient: Infants who did not receive an initial screening, missed an initial screening, or refused an initial screening, and passed the outpatient screening.
- Passed initial / Passed outpatient Infants who passed the initial screening and passed the outpatient screening.
- Referred initial / Passed outpatient: Infants who did not pass the initial screening and passed the outpatient screening.
- Referred initial / No outpatient Infants who did not pass the initial screening and did not receive an outpatient screening, missed an outpatient screening or refused an outpatient screening.
- No initial / Referred outpatient Infants who did not receive an initial screening, missed an initial screening, or refused an initial screening, and did not pass the outpatient screening.
- Passed initial / Referred outpatient: Infants who passed the initial screening and did not pass the outpatient screening.
- Referred initial / Referred outpatient: Infants who did not pass the initial screening and did not pass the outpatient screening.