

# What happens after I have completed the e-authentication process through SAMS?


#### Still have questions about EvaluationWeb? **Contact the Helpdesk:** 1-866-517-6570 Option #1 OR help@lutherconsulting.com

After being e-authenticated through the SAMS application, there are a few more steps before you can access EvaluationWeb. The steps below outline the entire process from start to finish.



### **SAMS Registration Process**

- User is invited to start the SAMS registration process
- Candidate completes registration in SAMS
- Applicant receives SAMS identity ٠ verification form
- Applicant takes form to a proofing . agent with government issued ID
- Applicant mails or faxes endorsed form to CDC Proofing Authority
- Applicant is approved and • becomes a User
- SAMS sends two welcome emails to the User



Names of



Note: Luther

Consulting handles the administration of EvaluationWeb.

### **Luther Consulting Process**


- Contact e-authenticated Users to schedule EvaluationWeb training
- Send EvaluationWeb • Username via email
- Send EvaluationWeb • temporary password via email (temporary passwords are only good for 24 hours)

## Luther Consulting provides training for e-authenticated users

#### Training Types

- Administrator
- Direct key entry
- XML upload

Note: Those who opt out of training will receive a link to a pre-recorded session and a handout in PDF format.

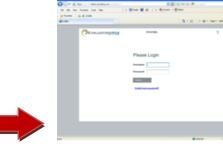






### EvaluationWeb Instructions

- 1. Log in using your assigned UserID and the temporary password (temporary passwords are only good for 24 hours).
- 2. You must change your password.
- 3. Select a 4 digit security code.
- 4. Read and electronically sign the online security agreement.
- 5. You will then be able to access EvaluationWeb for direct data entry, XML file upload, or running reports, depending on your access level.



Note: You must select vour iurisdiction from the drop-down list prior

to logging in.



National Center for HIV/AIDS, Viral Hepatitis, STD, and TB Prevention Division of HIV/AIDS Prevention



For more information, visit the CDC website: http://www.cdc.gov/hiv/e-authentications



This fact sheet is prepared by the Data Systems and Analysis Team (Shubha Rao, swr2@cdc.gov and John Beltrami, hzb3@cdc.gov).